

# Live hog prices dressed weight

	DKK / Kg		
	15.05.2017 - 19.05.2017	08.05.2017 - 12.05.2017	
Weight interval	(Week 20)	(Week 19)	
50,0 - 59,9 Kg	7,60-8,60	7,40-8,40	
60,0 - 73,9 Kg	10,10 - 11,45	9,90 - 11,25	
74,0 - 95,9 Kg	11,60	11,40	
96,0 - 96,9 Kg	11,40	11,20	
97,0 - 97,9 Kg	11,00	10,80	
98,0 - 98,9 Kg	10,70	10,50	
99,0 - 99,9 Kg	10,40	10,20	
100,0 - 109,9 Kg	9,10	8,90	

Statistics	Week 18, 2017	Week 18, 2016
Killings - Danish Crown	235.126	186.366
Hereof sows	5.395	4.032
Average w eight	89,88	85,69
Weight interval 50,0 -	4,15%	4,19%
Weight interval 74,0 -	91,97%	92,74%
Weight interval 96,0 -	3,88%	3,06%
Average meat contents	60,59	60,67
Per kg / dressed (DKK)	11,15	8,87
Per hog / dressed (DKK)	1002	760



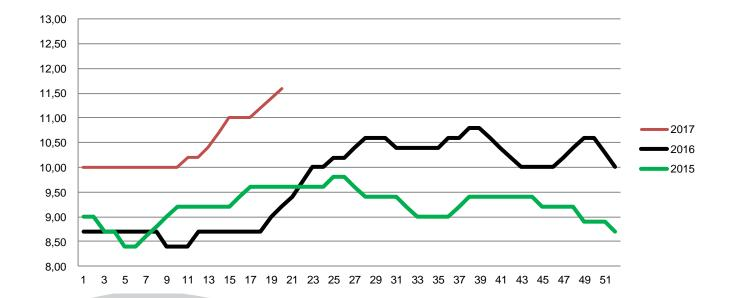




# Weekly pig price - Danish Crown

Week	2017	2016	2015
1	10,00	8,70	9,00
2	10,00	8,70	9,00
3	10,00	8,70	8,70
4	10,00	8,70	8,70
5	10,00	8,70	8,40
6	10,00	8,70	8,40
7	10,00	8,70	8,60
8	10,00	8,70	8,80
9	10,00	8,40	9,00
10	10,00	8,40	9,20
11	10,20	8,40	9,20
12	10,20	8,70	9,20
13	10,40	8,70	9,20
14	10,70	8,70	9,20
15	11,00	8,70	9,20
16	11,00	8,70	9,40
17	11,00	8,70	9,60
18	11,20	8,70	9,60
19	11,40	9,00	9,60
20	11,60	9,20	9,60
21		9,40	9,60
22		9,70	9,60
23		10,00	9,60
24		10,00	9,60
25		10,20	9,80
26		10,20	9,80

Week	2017	2016	2015
27		10,40	9,60
28		10,60	9,40
29		10,60	9,40
30		10,60	9,40
31		10,40	9,40
32		10,40	9,20
33		10,40	9,00
34		10,40	9,00
35		10,40	9,00
36		10,60	9,00
37		10,60	9,20
38		10,80	9,40
39		10,80	9,40
40		10,60	9,40
41		10,40	9,40
42		10,20	9,40
43		10,00	9,40
44		10,00	9,40
45		10,00	9,20
46		10,00	9,20
47		10,20	9,20
48		10,40	9,20
49		10,60	8,90
50		10,60	8,90
51		10,30	8,90
52		10,00	8,70
Average (week)	10,44	9,69	9,22



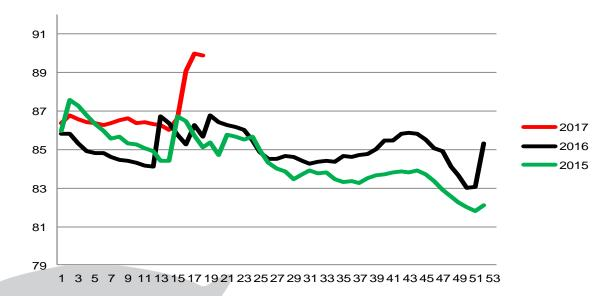




## Average weight, Danish Crown (dressed) kg

Week	2017	2016	2015
1	86,39	85,81	85,98
2	86,78	85,84	87,57
3	86,55	85,32	87,26
4	86,44	84,90	86,79
5	86,39	84,80	86,31
6	86,29	84,83	85,96
7	86,36	84,61	85,55
8	86,51	84,46	85,69
9	86,65	84,41	85,32
10	86,39	84,34	85,29
11	86,40	84,19	85,05
12	86,32	84,13	84,94
13	86,26	86,75	84,41
14	86,01	86,38	84,41
15	86,63	85,77	86,72
16	89,07	85,28	86,49
17	90	86,26	85,73
18	89,88	85,69	85,13
19		86,76	85,39
20		86,44	84,72
21		86,27	85,77
22		86,16	85,68
23		86,03	85,51
24		85,49	85,66
25		84,85	84,98
26		84,54	84,30

Week	2017	2016	2015
27		84,53	84,04
28		84,65	83,89
29		84,63	83,47
30		84,43	83,71
31		84,27	83,94
32		84,36	83,77
33		84,41	83,80
34		84,37	83,44
35		84,69	83,29
36		84,62	83,34
37		84,74	83,26
38		84,75	83,53
39		85,00	83,69
40		85,47	83,74
41		85,49	83,82
42		85,81	83,89
43		85,85	83,84
44		85,83	83,92
45		85,54	83,71
46		85,05	83,35
47		84,92	82,93
48		84,12	82,54
49		83,64	82,27
50		83,00	82,00
51		83,07	81,81
52		85,30	82,13
53			84,43
Average (week)	86,96	85,05	84,49

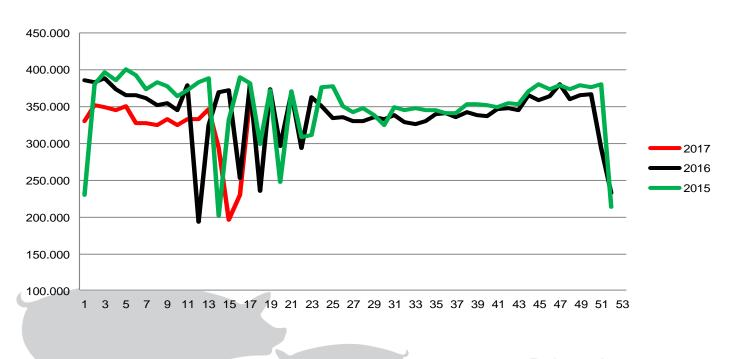




## Total killings Denmark (98 % of all slaughtering's)

Week	2017	2016	2015
1	330.200	385.797	229.696
2	352.640	383.047	381.074
3	349.843	388.343	396.436
4	344.588	374.324	386.516
5	350.838	364.970	400.526
6	327.579	365.467	392.058
7	327.514	361.117	374.154
8	324.574	351.555	382.955
9	332.704	354.974	377.658
10	324.896	344.868	363.533
11	332.400	379.319	371.898
12	333.042	194.070	382.753
13	347.167	325.218	388.293
14	293.121	369.446	201.403
15	196.363	372.017	331.081
16	229.863	253.752	390.229
17	361.591	380.456	381.499
18		235.445	299.820
19		373.955	372.029
20		296.852	247.949
21		368.802	371.320
22		293.366	308.817
23		363.254	310.785
24		351.266	376.431
25		334.945	377.649
26		335.984	350.258

Week	2017	2016	2015
27		330.564	342.545
28		330.712	348.323
29		335.694	338.607
30		333.626	325.378
31		338.528	349.050
32		328.402	345.000
33		325.905	347.860
34		330.131	345.284
35		340.115	345.856
36		340.573	341.651
37		335.916	341.372
38		342.188	354.011
39		338.515	353.679
40		337.048	352.539
41		346.281	349.023
42		347.449	355.194
43		345.552	353.428
44		365.479	370.453
45		358.377	381.122
46		364.027	374.076
47		380.387	379.225
48		360.391	373.294
49		365.537	378.861
50		367.202	376.079
51		293.806	380.302
52		232.600	214.345
53			214.290
Average (week)	321.113	340.723	348.635
Total (year)	5.458.923	17.717.614	18.263.377



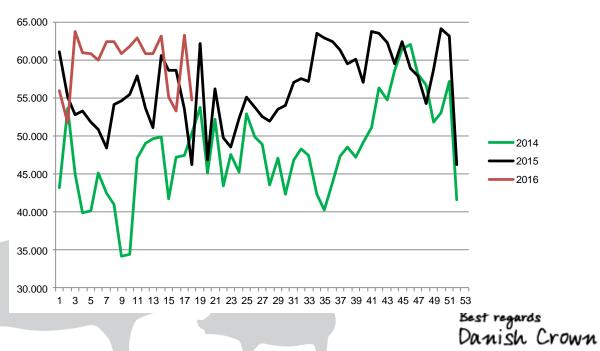




# Weekly slaughtering's Danish Crown Essen

Week	2017	2016	2015
1	55.941	61.008	43.195
2	51.750	55.082	53.638
3	63.697	52.807	45.020
4	60.900	53.237	39.931
5	60.849	51.815	40.117
6	60.034	50.912	45.104
7	62.439	48.411	42.472
8	62.356	54.099	40.946
9	60.854	54.564	34.166
10	61.852	55.520	34.377
11	62.925	57.931	47.055
12	60.855	53.690	48.978
13	60.885	51.129	49.673
14	63.124	60.589	49.904
15	55.147	58.608	41.702
16	53.305	58.646	47.150
17	63.211	53.508	47.488
18	54.697	46.260	50.416
19		62.129	53.759
20		46.814	45.179
21		56.222	52.159
22		49.798	43.422
23		48.579	47.593
24		52.277	45.265
25		55.088	52.956
26		53.747	49.840

Week	2017	2016	2015
27		52.567	48.928
28		51.977	43.582
29		53.498	47.141
30		54.009	42.317
31		57.008	46.882
32		57.569	48.324
33		57.230	47.392
34		63.500	42.320
35		62.909	40.239
36		62.374	43.894
37		61.328	47.298
38		59.540	48.522
39		60.082	47.249
40		57.049	49.104
41		63.693	51.140
42		63.445	56.284
43		62.265	54.756
44		59.466	58.676
45		62.394	61.458
46		58.916	62.096
47		57.902	58.136
48		54.257	56.648
49		58.725	51.792
50		64.147	53.040
51		63.091	57.128
52		46.280	41.578
53			50.466
Average (week)	59.712	56.302	48.073
Total (year)	1.074.821	2.927.691	2.497.429
Change (week)	6,06%	17,12%	-2,52%



## 坐

### Danish Crown launches ambitious growth package

Danish Crown has launched a growth package to encourage farmers to invest in producing more pigs and thereby ensure more pigs for the Danish abattoirs



Danish Crown has for the last several years had to deal with the fact that the number of pigs for the Danish abattoirs has continuously decreased. It has meant closing of abattoirs even though the demand for Danish pork is unabated on the key export markets. To reduce the risk of having to close yet another abattoir Danish Crown has decided to launch a growth package to ensure more pigs for the Danish abattoirs.

The growth package means that Danish Crown is now offering its existing members a cash growth supplement of DKK 0.50 per kg of additional pork supplied. At the same time, a financial contribution is being offered to new cooperative members, concurrently with the possibility of supplying more welfare pigs to the UK market. The initiative is designed to reverse the increasing decline in the supply of pigs to Danish abattoirs.

The new growth supplement is being supplemented with an expansion of a subsidy scheme for new producers of weaners for the UK market. At the same time, Danish Crown is ready to pay a financial contribution of DKK 0.30 per kg to new suppliers of slaughter pigs, who are also offered free advisory services.

- As I see it, this growth package is a win-win for everyone. Existing cooperative members are able to expand their production, and specialist producers of weaners can lease new housing units and start producing slaughter pigs. Finally, we are welcoming new cooperative members to Danish Crown with a cash contribution, and I actually have high hopes for these initiatives, says Erik Bredholt, Chairman of Danish Crown.





#### 600,000 new pigs for Danish Crown

In future, the around 60 members of Bonusgrisen will deliver their animals to Danish Crown. Thus, they will be among the first to benefit from Danish Crown's new financial contribution for new cooperative members.

Danish Crown has recently presented a growth package with the clear aim of securing more slaughter pigs for the group's Danish slaughterhouses. Employees will start noticing the effects of the package from 1 September, when members of Bonusgrisen start supplying Danish Crown.

- Our members really like Danish Crown as a company. Basically, they prefer to supply their animals to a Danish cooperative, where the ownership structure makes it possible to have a say in the decision-making. At the same time, I will make no secret of the fact that Danish Crown's new strategy has strengthened the belief in the company among our members, says Morten Biel Hansen, who is a member of the Board of Directors in Bonusgrisen and CEO of the sister company B2B Bonus.

Bonusgrisen was founded in 2007 with the aim of ensuring that members get the best possible price for their breeding animals, weaners, sows and slaughter pigs. Bonusgrisen handles about 2 million pigs a year, of which approx. half are exported as weaners. The members that supply slaughter pigs will now each become cooperative members of Danish Crown, while at the same time remaining members of Bonusgrisen.

As new Danish Crown suppliers, Bonusgrisen's members will be offered one year of free advice, and at the same time be entitled to a financial contribution of DKK 0.30 per kg.

- In continuation of our work with the 4WD strategy, Danish Crown's Board of Directors appointed a committee which was tasked with coming up with suggestions on how to best increase the supply of slaughter pigs. One of the results is a growth package where among other a financial contribution is offered to new cooperative members. All Danish Crowns owners and 8,000 employees in Denmark benefit from that, says Søren F. Eriksen, CEO in Danish Crown Pork.

Expectations are that the members of Bonusgrisen will supply Danish Crown with about 600,000 slaughter pigs in the first year alone.



